Healthcare System Dynamics

http://HealthcareSystemDynamics.org

Denis Agniel¹, Nick Benik¹, Katy Borner²,
Nick Brown¹, Daniel Halsey², Isaac Kohane¹,
Daniel O'Donnell², Griffin Weber¹

¹Harvard Medical School; ²Indiana University

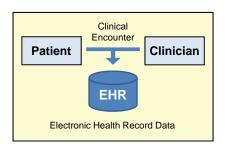
weber@hms.harvard.edu

Big Data to Knowledge (BD2K), NIH/NCI U01 CA198934

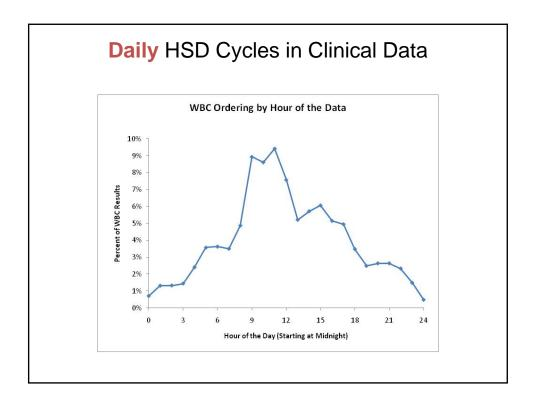
Healthcare System Dynamics

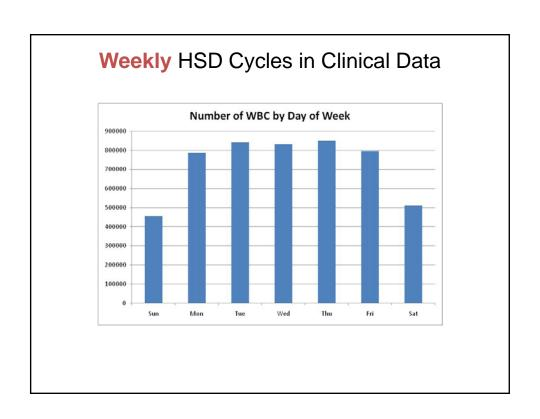
Clinical data reflect both patients' health AND their interactions with the healthcare system.

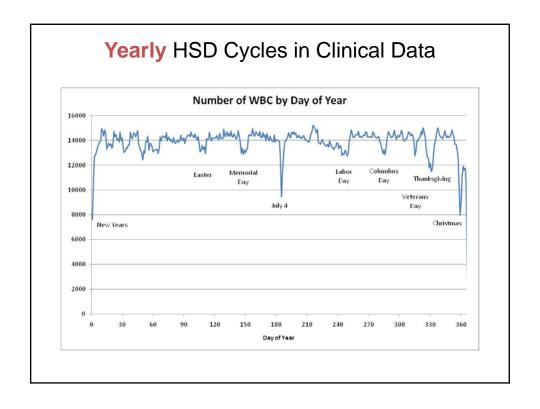
Patient Pathophysiology	Healthcare System Dynamics	Data Quality	
Patient Demographics	Number of Observations	Data Entry Errors	
Diagnoses	Time of Day of Observations	Dictation Mistakes	
Laboratory Test Results	Time Between Observations	Data Compression Loss	
Vital Signs	Cost of a Test or Treatment	Unstructured Data	
Genetic Markers	Clinical Setting / Clinician Type	Missing Data	

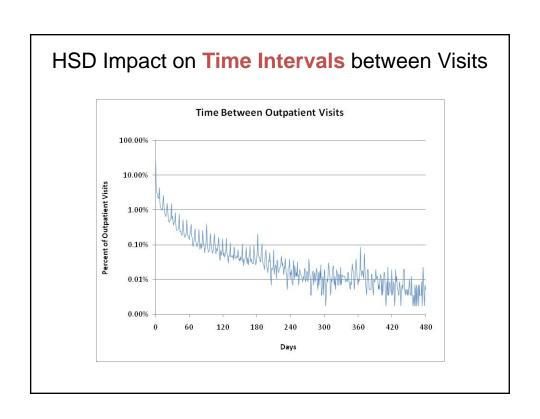


	Patient Pathophysiology			
Healthcare System Dynamics	Normal	Abnormal		
Normal	Best Outcomes	Moderate Outcomes		
Abnormal	Moderate Outcomes	Worst Outcomes		

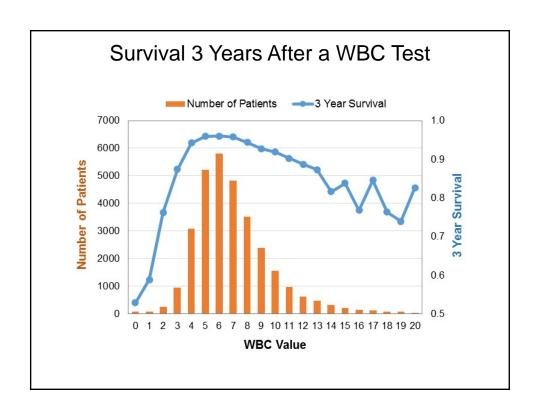


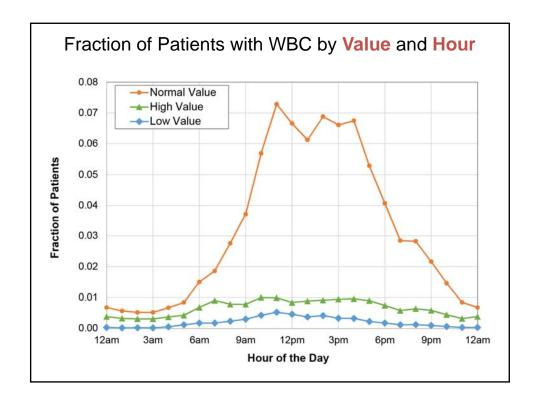


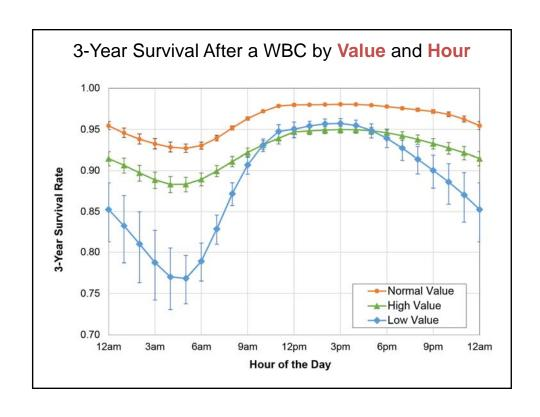


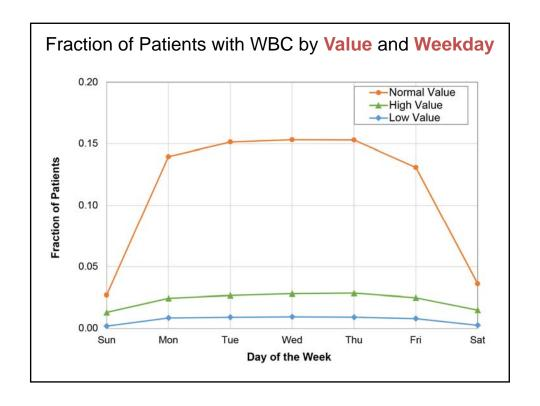


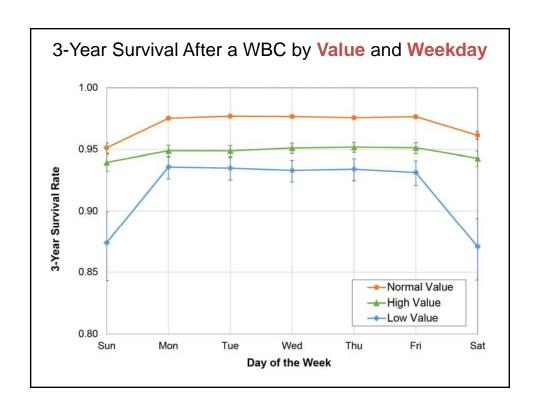
Using HSD To Predict Outcomes

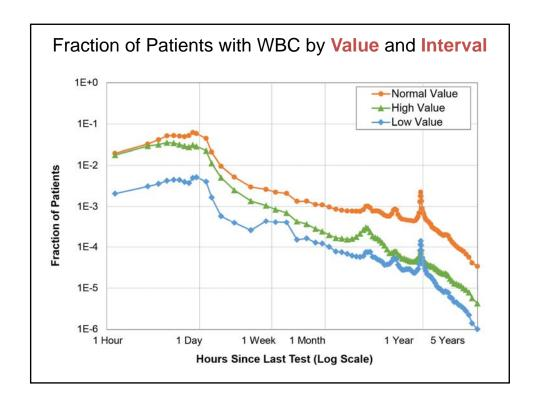


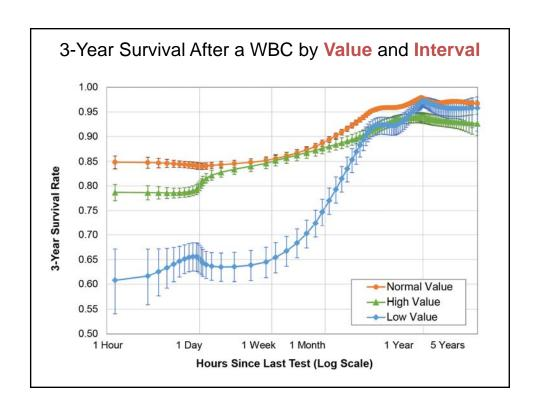


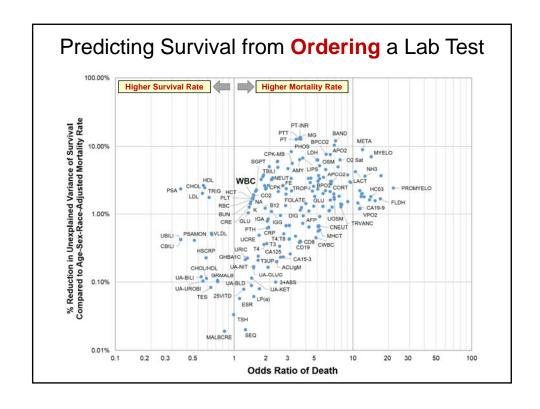


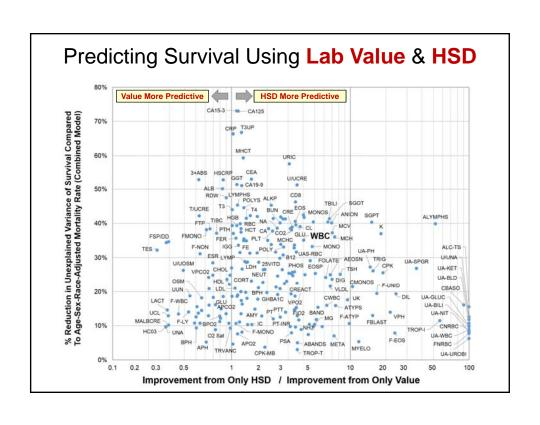


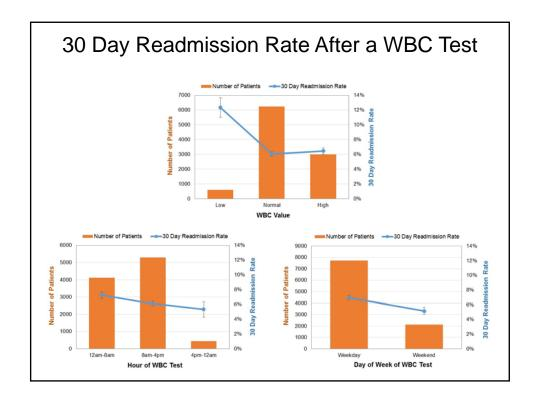




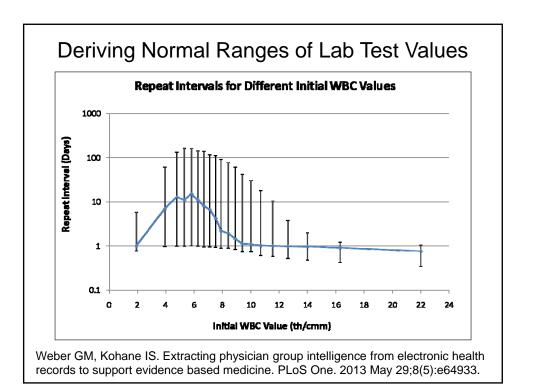


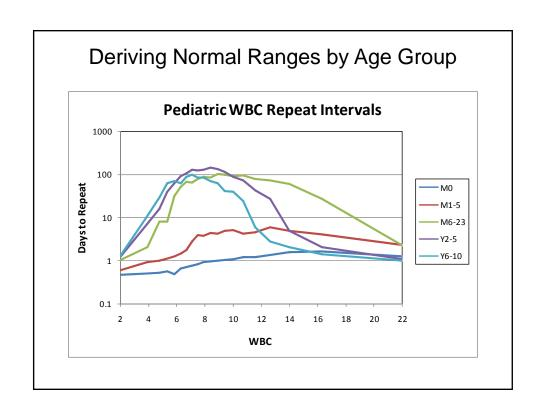


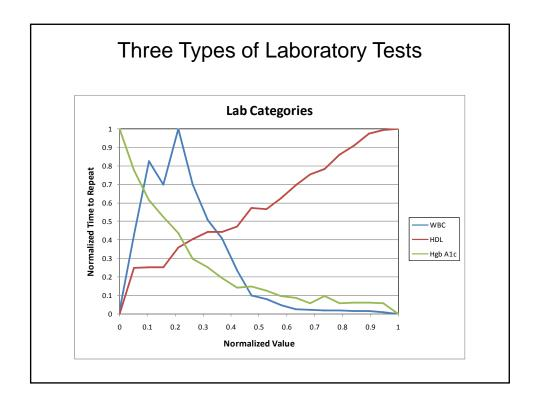


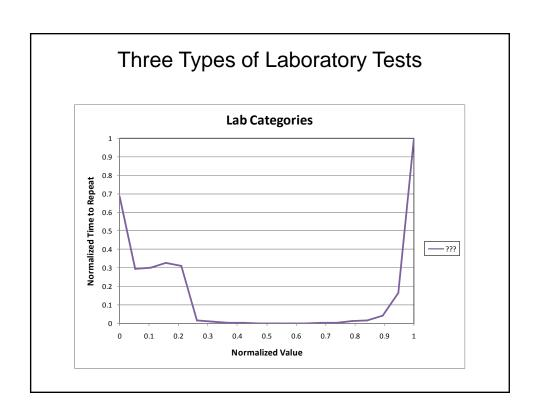


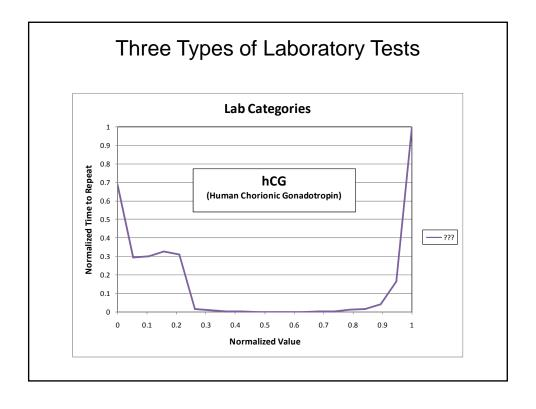
Using HSD To Derive Normal Ranges



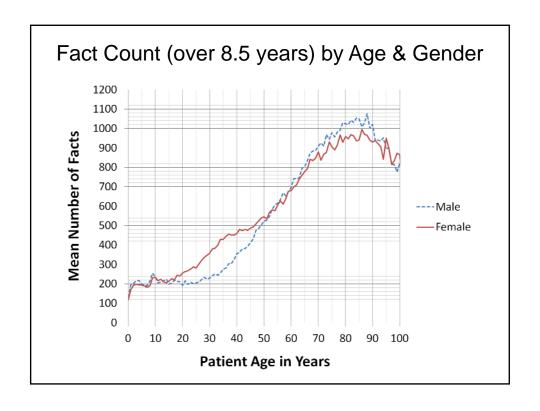


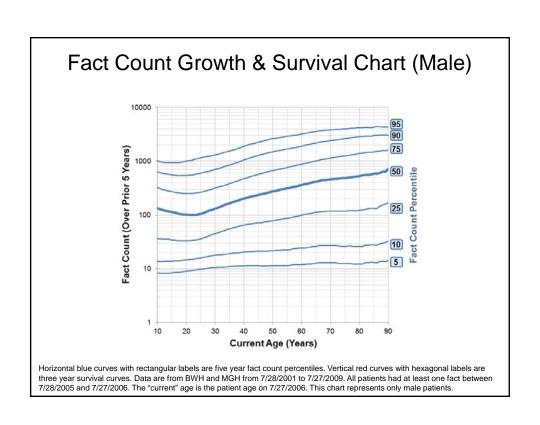


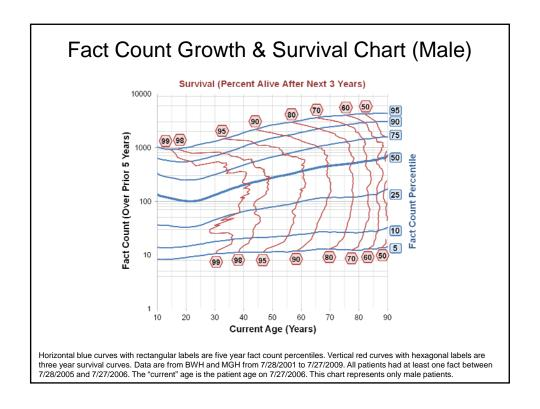


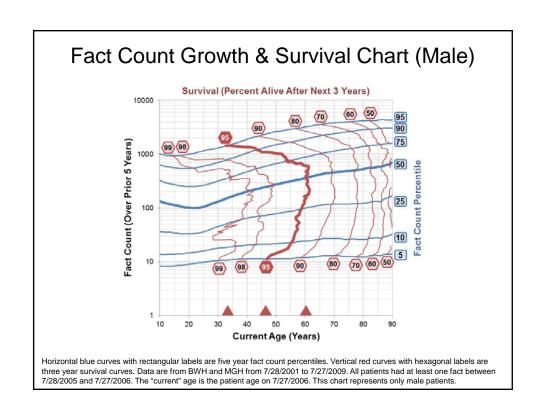


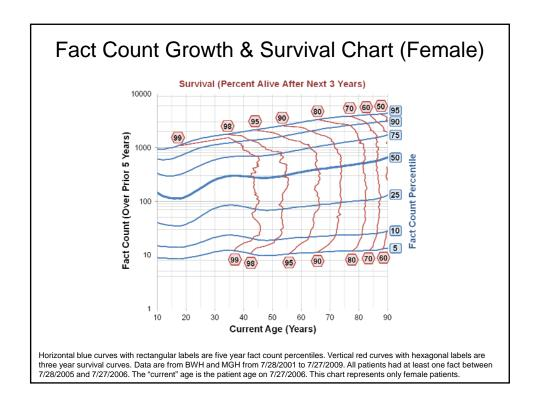
Predicting Survival Using "Fact Count"



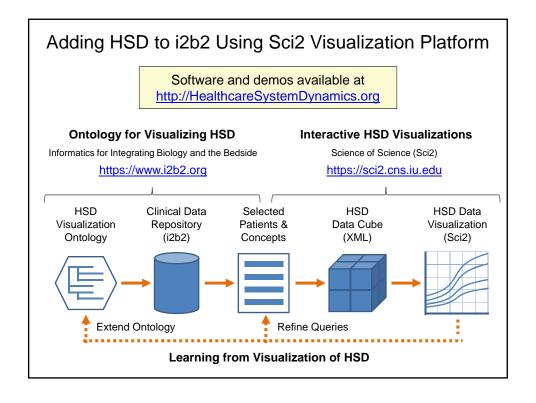


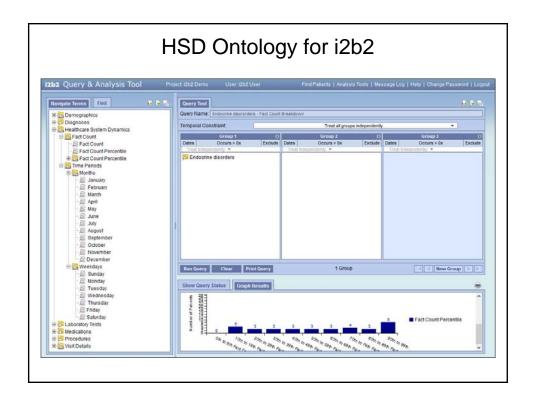


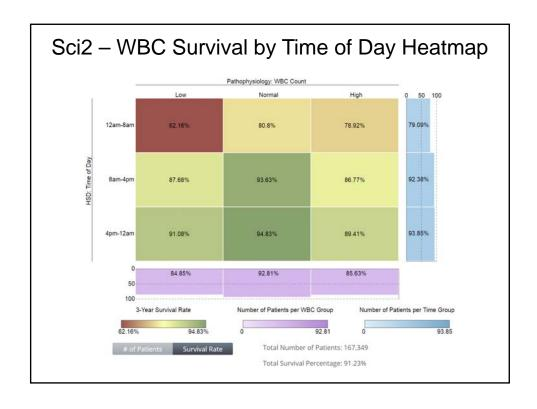


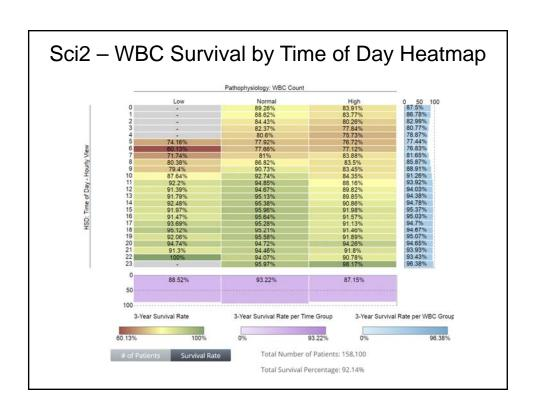


Adding HSD To i2b2









We need your help!

- Try our i2b2 demo & download HSD ontology http://HealthcareSystemDynamics.org
- Participate in our upcoming Focus Groups
- Share with us references of similar work
- Feedback, suggestions, questions, etc. weber@hms.harvard.edu

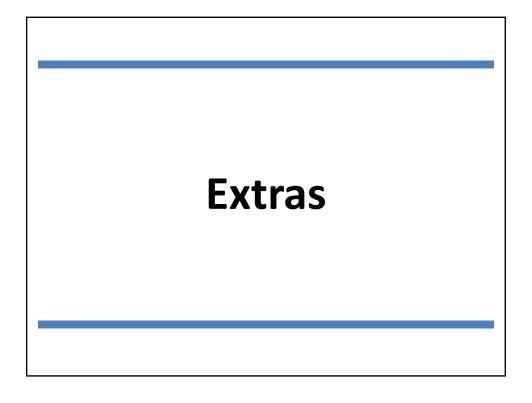
Healthcare System Dynamics

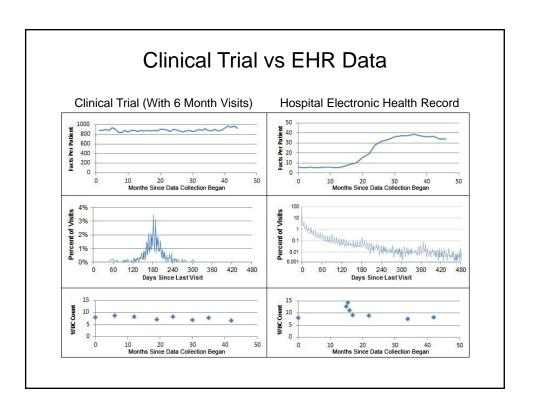
http://HealthcareSystemDynamics.org

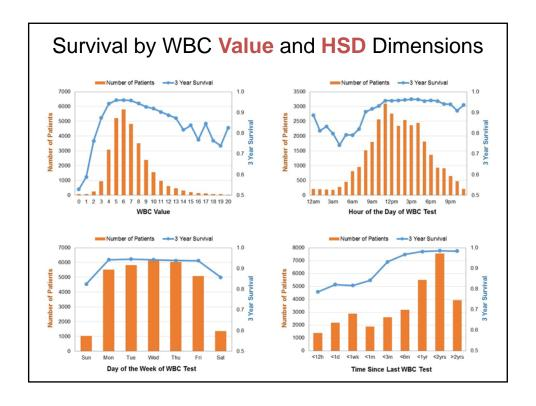
Denis Agniel¹, Nick Benik¹, Katy Borner²,
Nick Brown¹, Daniel Halsey², Isaac Kohane¹,
Daniel O'Donnell², Griffin Weber¹

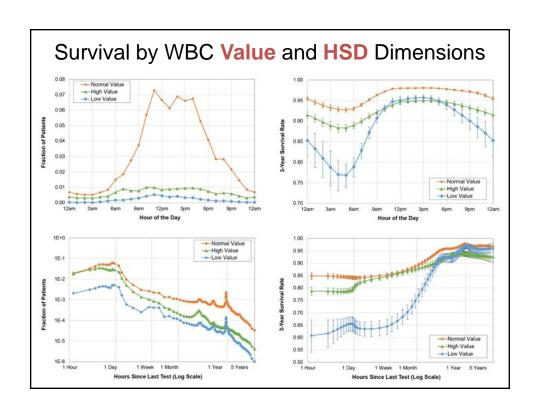
¹Harvard Medical School; ²Indiana University
weber@hms.harvard.edu

Big Data to Knowledge (BD2K), NIH/NCI U01 CA198934









Survival 3 Years After a WBC Test

(White, Male, 50-69 Years; Using Last WBC Between 7/28/05 and 7/27/06)

			Patients				
		Low	Normal	High	Any	Patients	
Result Time	12a-8a	46.56%	82.91%	65.90%	76.43%	3649	
	8a-4p	79.61%	92.81%	81.71%	90.73%	14534	
Res Tir	4p-12a	81.99%	94.29%	85.74%	92.96%	4930	
	Any	73.17%	91.79%	78.11%	88.95%	23113	
Patients 1		1286	18775	3052	23113		

		WBC Value				Patients	
		Low	Normal	High	Any	Patients	
8 <u>0</u>	< 1 Day	47.21%	85.04%	70.35%	78.92%	3501	
Since WBC	< 1 Year	72.88%	89.98%	79.22%	87.43%	13225	
Fime Last	> 1 Year	96.52%	97.83%	94.12%	97.59%	6387	
1 1 1	Any	73.17%	91.79%	78.11%	88.95%	23113	
Patients		1286	18775	3052	23113		

Survival 3 Years After a WBC Test

(White, Male, 50-69 Years; Using Last WBC Between 7/28/05 and 7/27/06)

Repeat	Result	WBC Value				Patients
Interval	Time	Low	Normal	High	Any	Patients
< 1 Day	12a-8a	43.33%	84.68%	63.24%	76.39%	1830
	8a-4p	54.55%	86.61%	79.40%	83.15%	1442
	4p-12a		77.30%	67.53%	72.49%	229
< 1 Year	12a-8a	47.83%	79.58%	66.67%	74.39%	1644
	8a-4p	76.96%	90.73%	80.80%	88.53%	8812
	4p-12a	81.65%	92.99%	86.01%	91.69%	2769
> 1 Year	12a-8a		95.65%	96.97%	96.00%	175
	8a-4p	97.30%	98.13%	91.98%	97.83%	4280
	4p-12a	92.68%	97.35%	96.67%	97.20%	1932
Any 73.179		73.17%	91.79%	78.11%	88.95%	23113
Patients		1286	18775	3052	23113	

