# **Envisioning Science and Technology**

## Katy Börner


Cyberinfrastructure for Network Science Center, Director Information Visualization Laboratory, Director School of Library and Information Science Indiana University, Bloomington, IN <u>katy@indiana.edu</u>



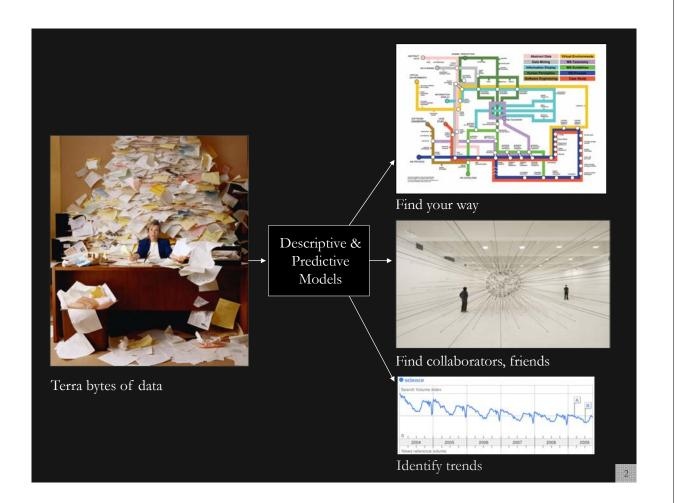
With special thanks to the members at the Cyberinfrastructure for Network Science Center and the Sci2 Tool team

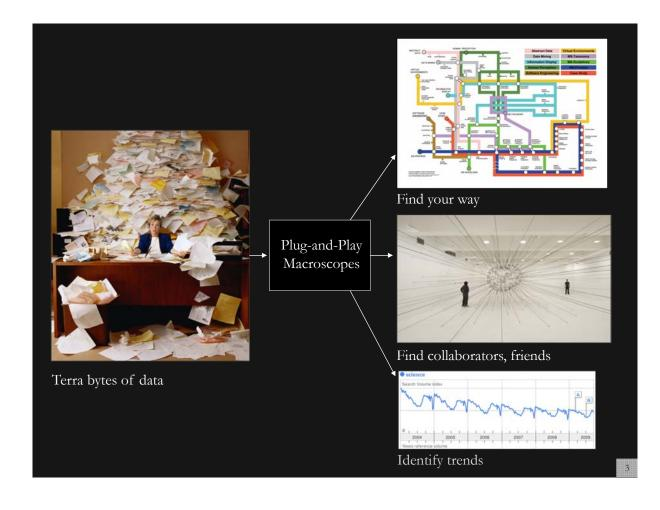
4th Biennial ISPST Conference Pittsburgh, PA

July 21, 2012`



COMMUNICATIONS ACM Plug-and-Play Macroscopes





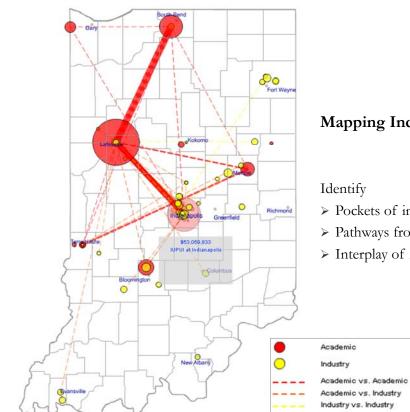
# Type of Analysis vs. Level of Analysis

	Micro/Individual	Meso/Local	Macro/Global
	(1-100 records)	(101–10,000 records)	(10,000 < records)
Statistical Analysis/Profiling	Individual person and their expertise profiles	Larger labs, centers, universities, research domains, or states	All of NSF, all of USA, all of science.
Temporal Analysis	Funding portfolio of one individual	Mapping topic bursts	113 Years of Physics
(When)		in 20-years of PNAS	Research
Geospatial Analysis (Where)	Career trajectory of one individual	Mapping a states intellectual landscape	PNAS publications
Topical Analysis	Base knowledge from which one grant draws.	Knowledge flows in	VxOrd/Topic maps of
(What)		Chemistry research	NIH funding
Network Analysis (With Whom?)	NSF Co-PI network of one individual	Co-author network	NIH's core competency




	Micro/Individual (1-100 records)	Meso/Local (101–10,000 records)	Macro/Global (10,000 < records)
Statistical Analysis/Profiling	Individual person and their expertise profiles	Larger labs, centers, universities, research domains or states	All of N. SA, all of scie
Temporal Analysis (When)	Funding portfolio of one individual	ic bursts of PNAS	113 Years of P Research
Geospatial Analysis (Where)	Career trajectory of one individual	intellectual l	PNAS
Topical Analysis (What)		research	VxOrd/Topic r NIH funding
Network Analysis (With Whom?)	NSF one		NIH's
cyberinfrastr	nucture for		1994

# Type of Analysis vs. Level of Analysis



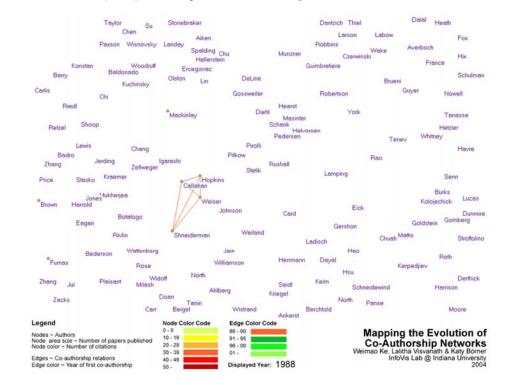
## Mapping Indiana's Intellectual Space

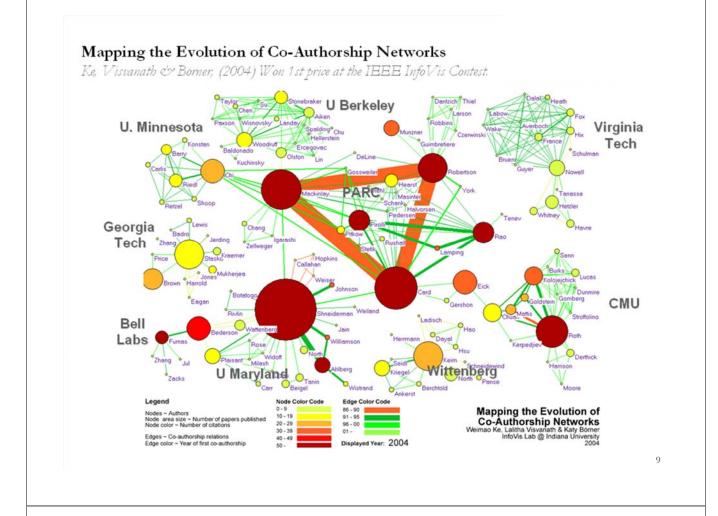
- Pockets of innovation
- > Pathways from ideas to products
- > Interplay of industry and academia



# Mapping the Evolution of Co-Authorship Networks

Ke, Visvanath & Börner, (2004) Won 1st price at the IEEE InfoVis Contest.



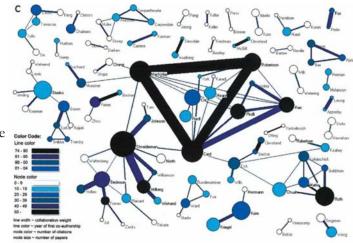


# Studying the Emerging Global Brain: Analyzing and Visualizing the Impact of Co-Authorship Teams

Börner, Dall'Asta, Ke & Vespignani (2005) Complexity, 10(4):58-67.

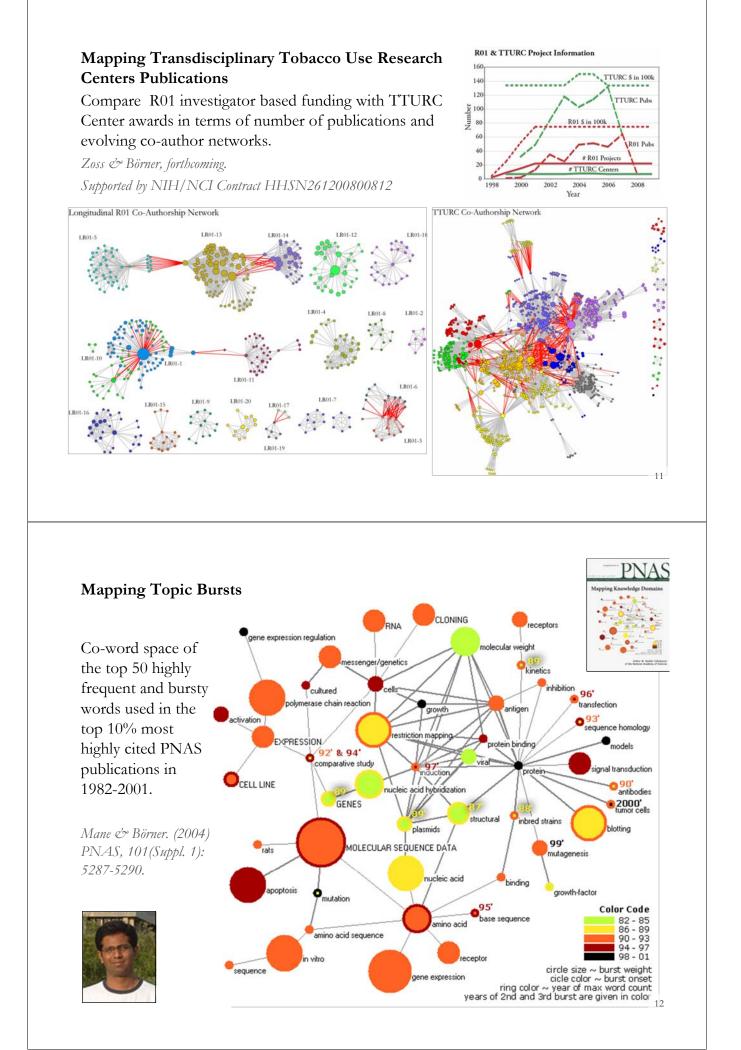
### **Research question:**

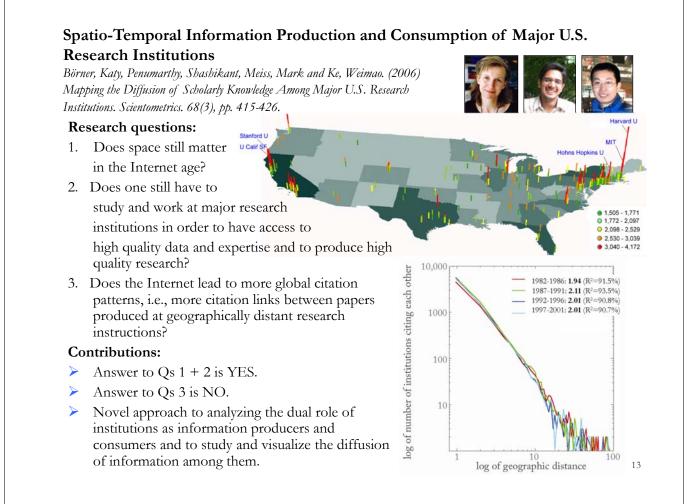
• Is science driven by prolific single experts or by high-impact co-authorship teams?




## **Contributions:**

- New approach to allocate citational credit.
- Novel weighted graph representation.
- Visualization of the growth of weighted co-author network.
- Centrality measures to identify author impact.
- Global statistical analysis of paper production and citations in correlation with coauthorship team size over time.
- Local, author-centered entropy measure.










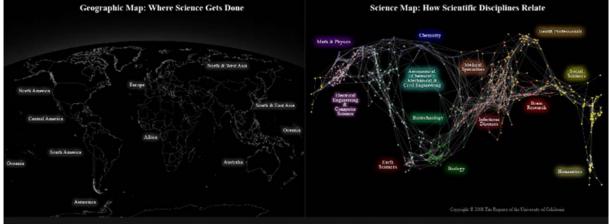
Mapping Science Exhibit at MEDIA X was on May 18, 2009 at Wallenberg Hall, Stanford University, <u>http://mediax.stanford.edu, http://scaleindependentthought.typepad.com/photos/scimaps</u>



Science Maps in "Expedition Zukunft" science train visiting 62 cities in 7 months 12 coaches, 300 m long Opening was on April 23<sup>rd</sup>, 2009 by German Chancellor Merkel http://www.expedition-zukunft.de

15





#### About

About This Iluminated Diagram display adds the flexibility of an interactive program to the incredibly high data density of a print. This technique is generally useful when there is too much pertinent data to be displayed on a screen but the data is relatively stable. The computer can direct the eye to what's important by using projectors or screens as smart spotlights, animating the research impact of individuals, giving a "grand tour" of science, or highlighting query results (as when you touch the lectern or use the keyboard) with an overlay of moving light. ovina liaht



Elinor Ostrom - Nobel Prize in Economic Sciences 2009 Born: 7 August 1933, New York, NY, USA

Affiliation at the time of the award: Indiana University, Bloomington, IN, USA, Arizona State University, Tempe, AZ, USA

Prize motivation: "for her analysis of economic governance, especially the commons"

#### Field: Economic governance

13

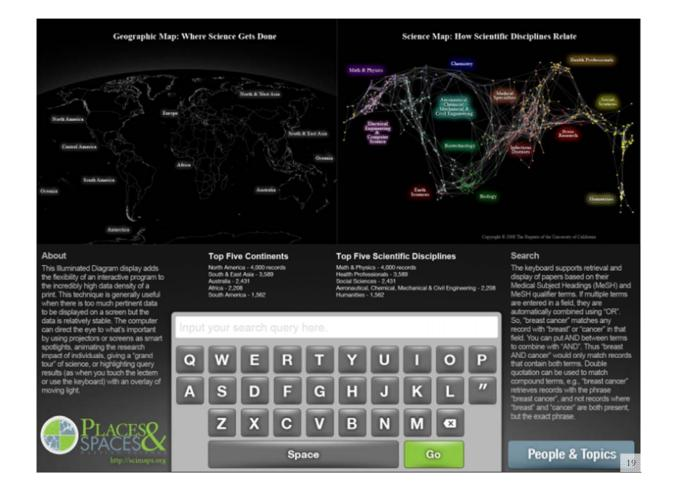
Contribution: Challenged the conventional wisdom by demonstrating how local property can be successfully managed by local commons without any regulation by central authorities or privatization.



#### Interact

Select any location on the Geographic Map location (by brushing your finger over an area on the lectem's touch screen) and topics studied in that area will highlight on the Science Map: the brighter a topic glows, the more paper on that topic giovs, the more papers on that topic originated in the selected area. Converslely, touching a scientific area in the Science Map Illuminates places on the Geographic Map where that topic is studied. People and topic buttons support the exploration of weldinates when the science Mitchie publication output by selected Noble laureates and particular lines of research using MEDLINE data from 2000-2009.

**Keyword Search** 18





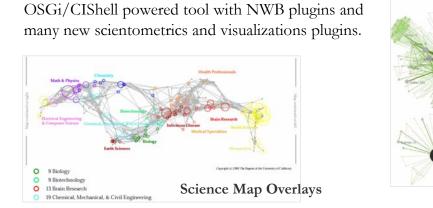


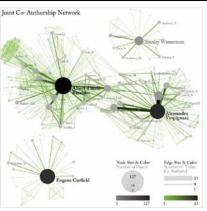
Börner, Katy. (March 2011). Plug-and-Play Macroscopes. *Communications of the ACM,* 54(3), 60-69.

Video and paper are at <u>http://www.scivee.tv/node/27704</u>



Science of Science (Sci<sup>2</sup>) Tool – Open Code for S&T Assessment

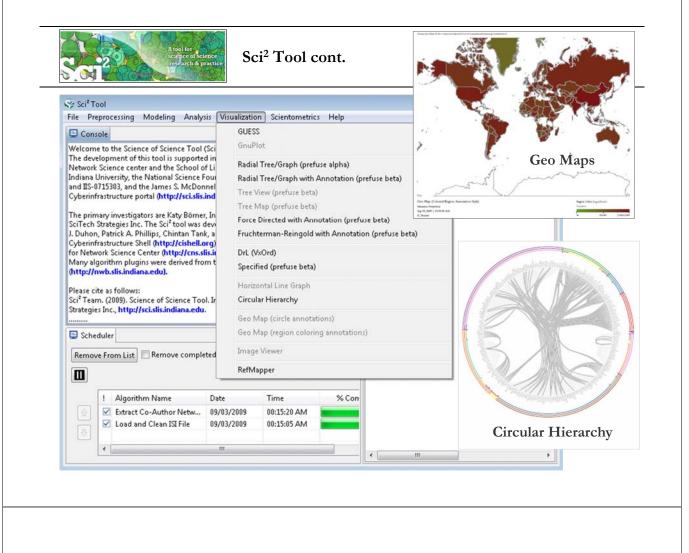




**Network Visualizations** 



Börner, Katy. (2011). Plug-and-Play Macroscopes. Communications of the ACM, 54(3), 60-69. Video and paper are at <u>http://www.scivee.tv/node/27704</u>





Science of Science (Sci<sup>2</sup>) Tool - Usage

The Sci<sup>2</sup> Tool is used by the

- National Science Foundation,
- National Institutes of Health,
- US Department of Agriculture, and
- > National Oceanic and Atmospheric Administration

Tool registrations come from 73 countries and professions such as

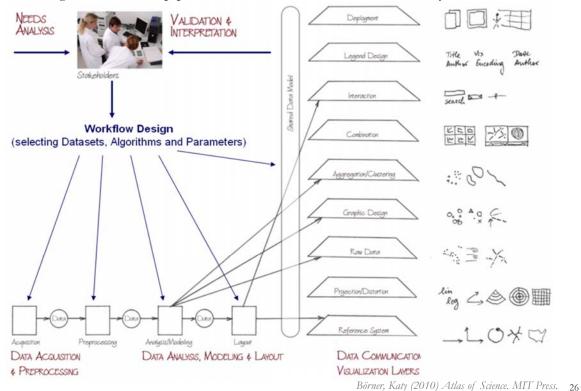


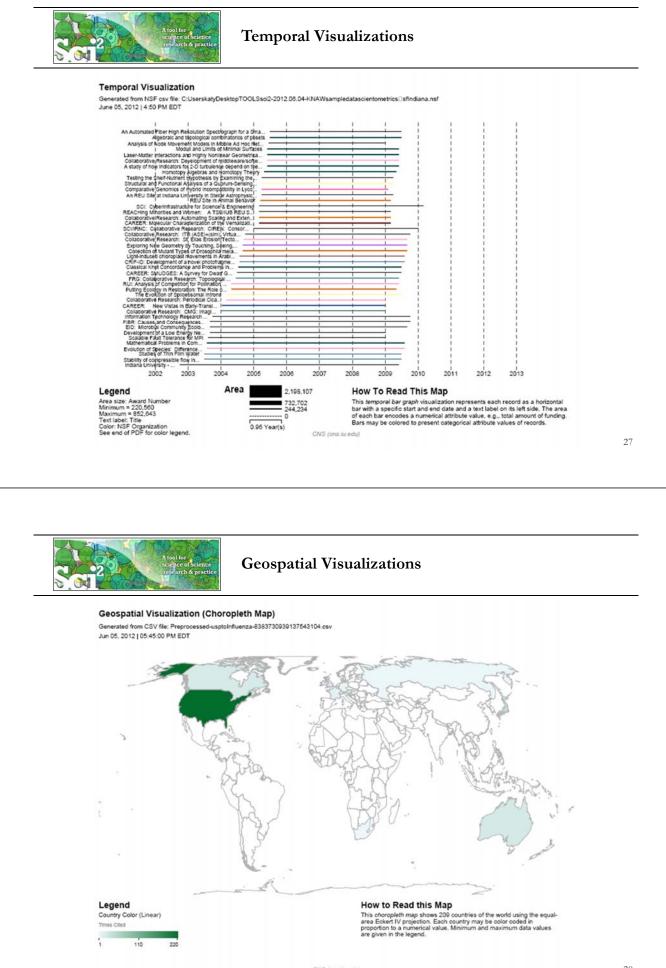


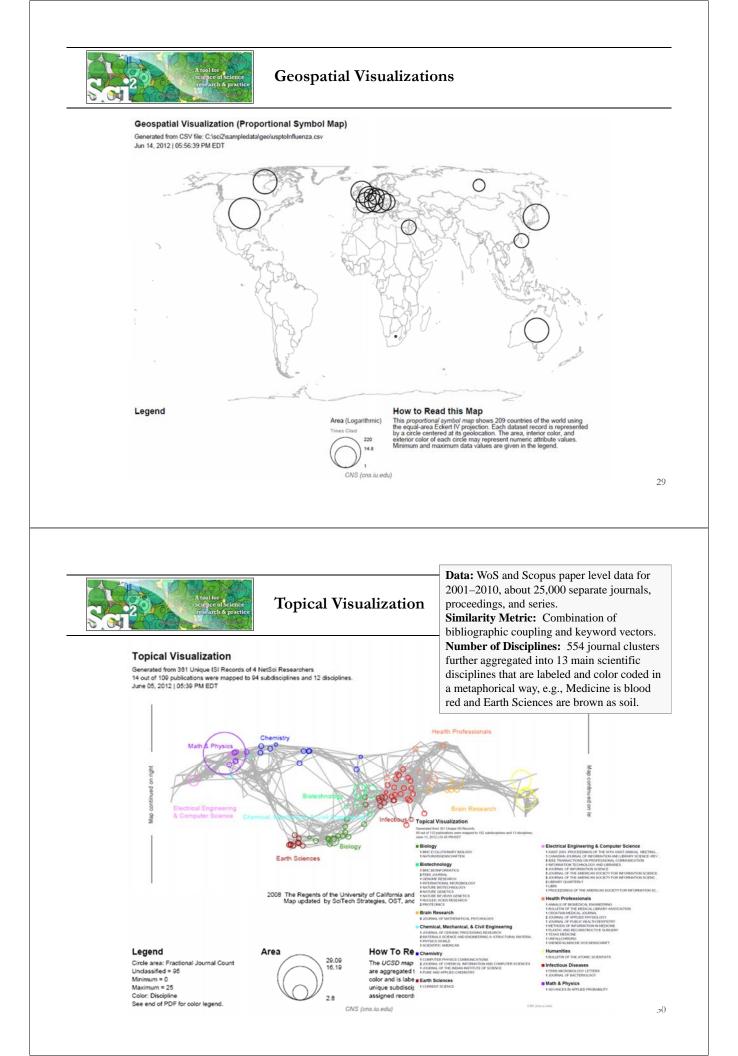
Sci<sup>2</sup> Tool – Type of Analysis vs. Level of Analysis

	Micro/Individual	Meso/Local	Macro/Global
	(1-100 records)	(101–10,000 records)	(10,000 < records)
Statistical Analysis/Profiling	Individual person and their expertise profiles	Larger labs, centers, universities, research domains or states	All of NSF, all of USA, all of science.
Temporal Analysis	Funding portfolio of one individual	Mappin	113 Years of Physics
(When)		in 20-ye	Research
Geospatial Analysis (Where)	Career trajectory of one individual	Mapping a states and scape	PNAS publications
Topical Analysis	draws.	Knowledge flows in	VxOrd/Topic maps of
(What)		Chemistry research	NIH funding
Network Analysis (With Whom?)	NSF Co-PI network	Co-author ne	NII con.,

**Needs-Driven Workflow Design** using a modular data acquisition/analysis/ modeling/ visualization pipeline as well as modular visualization layers.









using parameters given to the right.

## DIY Science Maps using the Sci2 Tool

Download Sci2 Tool v1.0 Alpha (June 13, 2012) from <u>http://sci2.cns.iu.edu</u> Unpack into a /sci2 directory. Run /sci2/sci2.exe Sci2 Manual is at <u>http://sci2.wiki.cns.iu.edu</u>

Load an ISI (\*.isi), Bibtex (\*.bib), Endnote Export Format (\*.enw), Scopus csv (\*.scopus) file such as /sci2/sampledata/scientometrics/isi/FourNetSciResearchers.isi


Sci2 Tool			-			
File Data Preparation Preprocessing Analysis Modeling	Visualization General			Science Ma	p via Journals	×
Cyberinfrastructure for Network Science Center (http://cns.iu.edu) at Indiana University. Many algorithm	Temporal Geospatial	•	Manager SI Data: C:\Users\katy\Desktop\		ournals from a table on the UCSD Map of	
plugins were derived from the Network Workbench Tool (http://nwb.cns.iu.edu).	Topical Networks	•	Science Map via Journals Science Map via 554 Fields	Subtitle	Generated from 361 Unique ISI Records	
Please cite as follows: Sci2 Team. (2009). Science of Science (Sci2) Tool. Indiana University and SciTech Strategies, http://sci2.cns.iu.edu.					Journal Title (Full)	
Run Visualization > Topical > 3	Science N	10	up via Journals	Simplified La		<b>8</b>

OK

Cancel

31

Postscript file will appear in Data Manager. Save and open with a Postscript Viewer.



#### **Topical Visualization**

#### Generated from 361 Unique ISI Records 90 out of 112 publications were mapped to 182 subdisciplines and 13 disciplines. June 24, 2012 | 04:04 PM EDT

#### Biology

1 BMC EVOLUTIONARY BIOLOGY 1 NATURWISSENSCHAFTEN

#### Biotechnology

- **1 BMC BIOINFORMATICS**
- 2 FEBS JOURNAL **1 GENOME RESEARCH**
- 1 INTERNATIONAL MICROBIOLOGY
- **1 NATURE BIOTECHNOLOGY**
- 3 NATURE GENETICS
- **1** NATURE REVIEWS GENETICS
- **1 NUCLEIC ACIDS RESEARCH** 2 PROTEOMICS

#### Brain Research

5 JOURNAL OF MATHEMATICAL PSYCHOLOGY

#### Chemical, Mechanical, & Civil Engineering

- 1 JOURNAL OF CERAMIC PROCESSING RESEARCH
- 2 MATERIALS SCIENCE AND ENGINEERING A-STRUCTURAL MATERIA. 1 PHYSICS WORLD
- **1** SCIENTIFIC AMERICAN

#### Chemistry

- 1 COMPUTER PHYSICS COMMUNICATIONS
- 2 JOURNAL OF CHEMICAL INFORMATION AND COMPUTER SCIENCES 1 JOURNAL OF THE INDIAN INSTITUTE OF SCIENCE
- 1 PURE AND APPLIED CHEMISTRY

#### Earth Sciences

1 CURRENT SCIENCE

#### Electrical Engineering & Computer Science

- 1 ASIST 2003: PROCEEDINGS OF THE 66TH ASIST ANNUAL MEETING .... 1 CANADIAN JOURNAL OF INFORMATION AND LIBRARY SCIENCE-REV...
- 5 IEEE TRANSACTIONS ON PROFESSIONAL COMMUNICATION
- **1** INFORMATION TECHNOLOGY AND LIBRARIES 5 JOURNAL OF INFORMATION SCIENCE
- 3 JOURNAL OF THE AMERICAN SOCIETY FOR INFORMATION SCIENCE 5 JOURNAL OF THE AMERICAN SOCIETY FOR INFORMATION SCIENC ...
- 2 LIBRARY QUARTERLY
- 1 LIBRI
- 1 PROCEEDINGS OF THE AMERICAN SOCIETY FOR INFORMATION SC ...

#### Health Professionals

- 1 ANNALS OF BIOMEDICAL ENGINEERING
- 1 BULLETIN OF THE MEDICAL LIBRARY ASSOCIATION
- 1 CROATIAN MEDICAL JOURNAL
- 2 JOURNAL OF APPLIED PHYSIOLOGY
- 1 JOURNAL OF PUBLIC HEALTH DENTISTRY
- 1 METHODS OF INFORMATION IN MEDICINE
- **1 PLASTIC AND RECONSTRUCTIVE SURGERY**
- 1 TEXAS MEDICINE **1 UNFALLCHIRURG**
- **1 WIENER KLINISCHE WOCHENSCHRIFT**

## Humanities

1 BULLETIN OF THE ATOMIC SCIENTISTS

### Infectious Diseases

- 1 FEMS MICROBIOLOGY LETTERS
- 1 JOURNAL OF BACTERIOLOGY

#### Math & Physics

1 ADVANCES IN APPLIED PROBABILITY

CNS (cns.iu.edu)

#### **Topical Visualization**

Generated from 361 Unique ISI Records 90 out of 112 publications were mapped to 182 subdisciplines and 13 disciplines. June 24, 2012 | 04:04 PM EDT

#### Math & Physics

- 10 APPLIED PHYSICS LETTERS
- **1 BRAZILIAN JOURNAL OF PHYSICS**
- 3 CHAOS SOLITONS & FRACTALS
- 1 COMPLEXITY
- 1 COMPUTATIONAL MATERIALS SCIENCE
- 11 EUROPEAN PHYSICAL JOURNAL B
- 12 EUROPHYSICS LETTERS
- 2 INTERNATIONAL JOURNAL OF MODERN PHYSICS B
- 6 JOURNAL OF PHYSICS A-MATHEMATICAL AND GENERAL 1 JOURNAL OF STATISTICAL MECHANICS-THEORY AND EXPERIMENT
- 1 JOURNAL OF STATISTICAL PHYSICS
- 1 JOURNAL OF THE KOREAN PHYSICAL SOCIETY
- 1 MATERIALS SCIENCE AND ENGINEERING B-SOLID STATE MATERIAL.
- 3 NATURE PHYSICS 3 NUCLEAR INSTRUMENTS & METHODS IN PHYSICS RESEARCH SEC...
- 12 PHYSICA A
- 5 PHYSICAL REVIEW A
- 2 PHYSICAL REVIEW B
- 45 PHYSICAL REVIEW LETTERS
- 2 REVIEWS OF MODERN PHYSICS

#### Medical Specialties

- **1 ANNALS OF INTERNAL MEDICINE**
- 1 REVISTA DE INVESTIGACION CLINICA

#### Social Sciences

- 1 ADMINISTRATIVE SCIENCE QUARTERLY
- 1 AMERICAN BEHAVIORAL SCIENTIST
- 1 AMERICAN SOCIOLOGICAL REVIEW
- 1 ANNALS OF THE AMERICAN ACADEMY OF POLITICAL AND SOCIAL S ... 1 ARBOR-CIENCIA PENSAMIENTO Y CULTURA
- 3 BRITISH JOURNAL OF MATHEMATICAL & STATISTICAL PSYCHOLOGY
- 1 JOURNAL OF CLASSIFICATION

#### Social Sciences

- 2 JOURNAL OF MATHEMATICAL SOCIOLOGY
- 3 JOURNAL OF THE AMERICAN STATISTICAL ASSOCIATION
- 2 PSYCHOLOGICAL BULLETIN
- 5 PSYCHOMETRIKA
- **1 RECHERCHE**
- 5 SCIENTOMETRICS **1** SOCIAL FORCES
- 6 SOCIAL NETWORKS
- 3 SOCIOLOGICAL METHODS & RESEARCH

#### Multiple Categories

**1 BRITISH MEDICAL JOURNAL** 

1 BIOLOGIYA MORYA-MARINE BIOLOGY

3 CURRENT CONTENTS/LIFE SCIENCES

2 JAMA-JOURNAL OF THE AMERICAN MEDICAL ASSOCIATION

1 JOURNAL OF THEORETICAL BIOLOGY

18 NATURE

44 PHYSICAL REVIEW E

1 CHEMIKER-ZEITUNG

7 CURRENT COMMENTS

**1** FEDERATION PROCEEDINGS

3 CHEMTECH

CNS (cns.iu.edu)

5 PROCEEDINGS OF THE NATIONAL ACADEMY OF SCIENCES OF THE ... 6 SCIENCE

1 ALGORITHMS AND MODELS FOR THE WEB-GRAPHS, PROCEEDINGS

2 AMERICAN DOCUMENTATION 2 ASIST 2002: PROCEEDINGS OF THE 65TH ASIST ANNUAL MEETING, ...

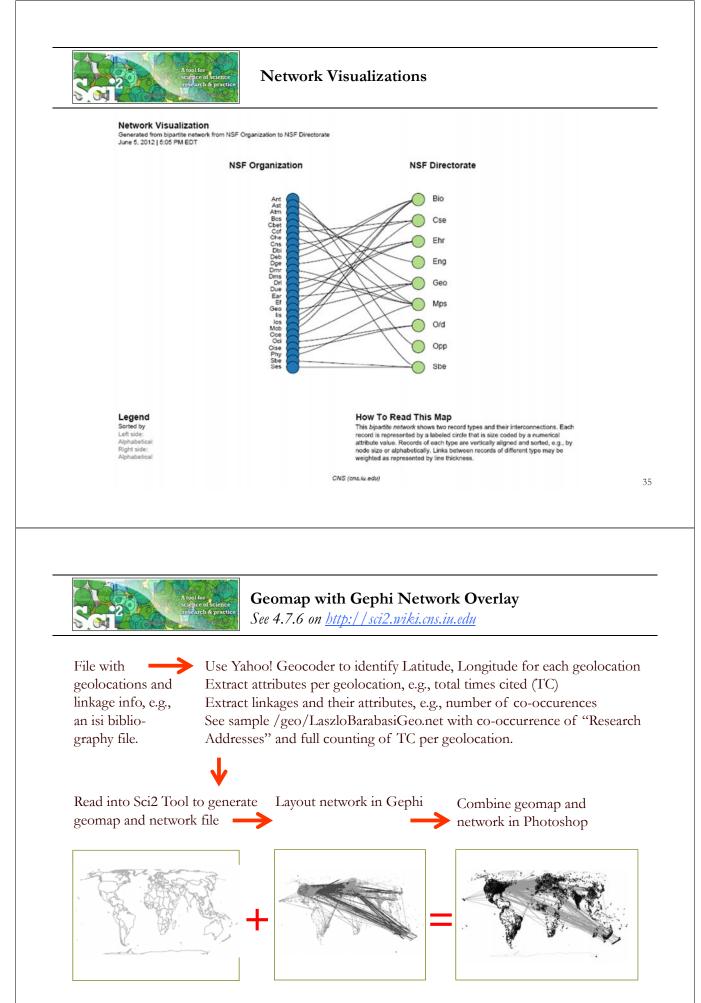
1 BULLETIN OF THE AMERICAN SOCIETY FOR INFORMATION SCIENCE

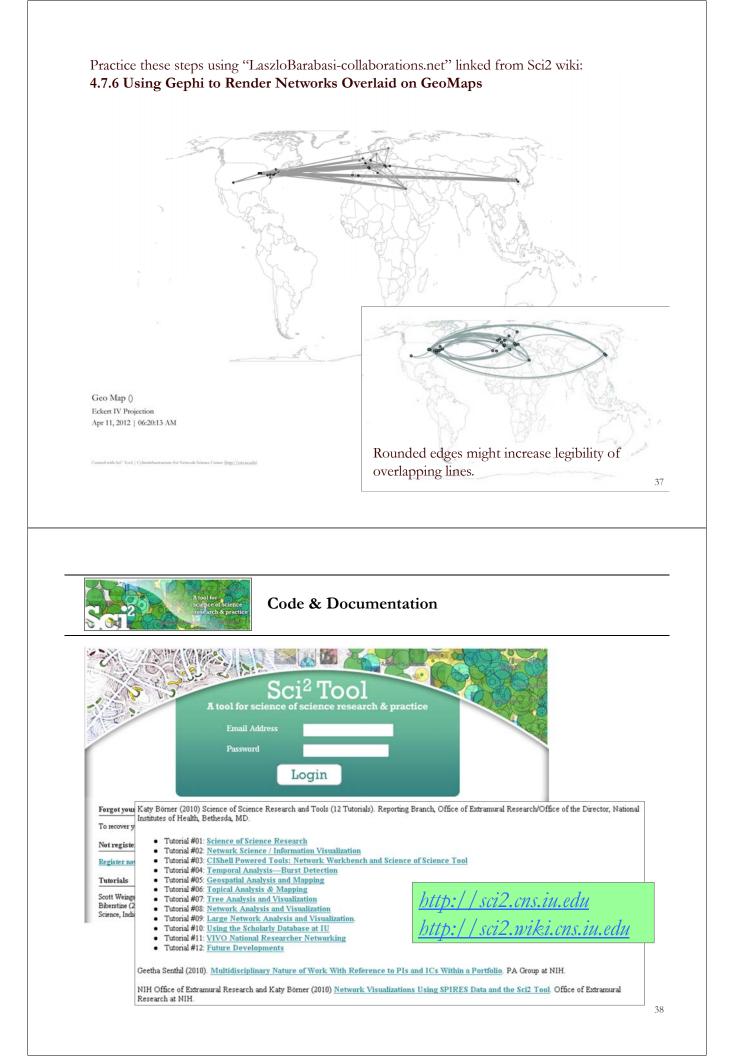
5 FRACTALS-AN INTERDISCIPLINARY JOURNAL ON THE COMPLEX GE ...

1 COMBINATORIAL AND ALGORITHMIC ASPECTS OF NETWORKING

1 FRONTIERS OF LIBRARIANSHIP-SYRACUSE UNIVERSITY

#### Unclassified







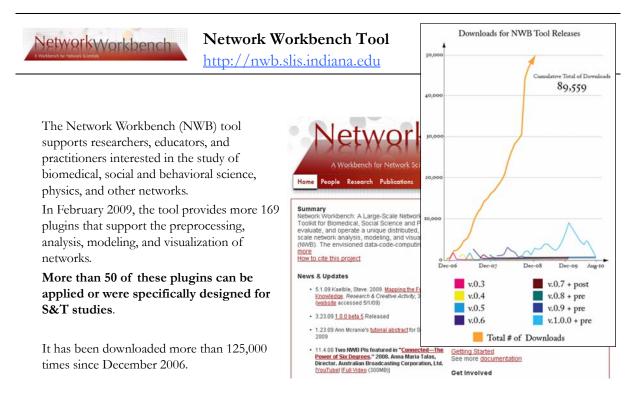
# Scholarly Database at Indiana University

http://sdb.wiki.cns.iu.edu

Supports federated search of 25 million publication, patent, grant records. Results can be downloaded as data dump and (evolving) co-author, paper-citation networks.

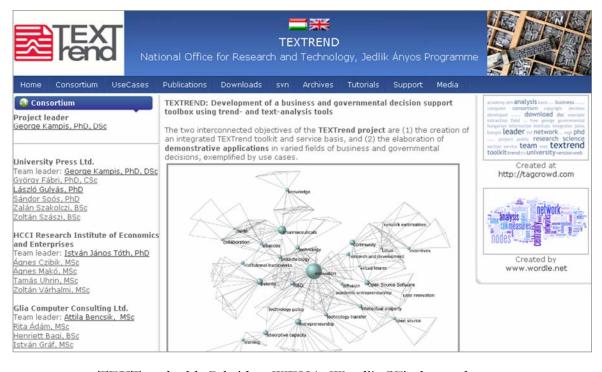
red in a field, they are sing 'OR'. So, 'breast d with 'breast' or 'cancer' in
terms to combine with ancer' would only match terms.
used to match compound er" retrieves records with ", and not records where oth present, but not the
destant is a sum on he
cular term in a query can be and a number after the t cancer^10' would increase sp the term 'cancer' by ten a term 'breast'.
SE Agton
SE
ston
ston
ston

Edit Yew Higtory Bookmarks Iools Help		
	G • mark mokie umich	
t Visited 🌩 Getting Started 🔊 Latest Headlines 📄 Hotel Königshof - Bod	Sinc	e March 2009:
	RACE User	s can download networks:
SCHULARLI DAIA	- Co	-author
Cyberinfrastructure for Network Science Center, SLIS, Indiana Unive	ersity, Bloomington	-investigator
rch Edit Profile Admin About Logout		inventor
ownload Results		ent citation
vnload 20000 records starting at record 1 from the following databases:		ables for
Select all downloads.	burst	analysis in NWB.
edline Database: 🔤	sdb	
Medine MeSH heading table	File Edit View Favorites Too	
Medine author table (neb format)	G Back - C - 5 - S Address C D:\sampledata\scientome	earch 🔑 Folders 🔛 • trics\sdb • 💽 60
Medline master table 📖 H Database: 🔛	CD Writing Tasks ×	Name     Size     Files Currently on the CD
NIH master table	File and Folder Tasks	Files Currently on the CD Medline_author_table.csv 960 KB
F Database: 🔛	File and Folder Tasks *	Medline_co-author_table_(nwb_format).csv 627 KB Medline_master_table.csv 13,966
NSF co-investigator table(nvb format)	Publish this folder to the Web	Medine_MeSH_heading_table.csv 3,453 KB Medine_MeSH_qualifier_table.csv 853 KB
PTO Database: 🖺	Other Places *	NIH_master_table.csv 5,189 KB NSF_co-investigator_table_(nwb_format).csv 19 KB
USPTO Patent Cooperation Treaty table 🃅 USPTO agent table 🏧	Co scientometrics	NSF_master_table.csv 1,303 KB USPTO_ co-inventor_table_(nwb_format).csv 18 KB
USPTO assignee table	My Documents	BUSPTO_agent_table.csv 20 KB USPTO_assignee_table.csv 23 KB
USPTO daims table		USPTO_citation_table_(nwb_format).csv 72 KB USPTO_inventor_table.csv 69 KB
USPTO inventor table	Details *	USPTO_master_(burst_format).csv 308 KB USPTO_master_table.csv 37 KB
USPTO master table	File Folder Date Modified: Today, April	USPTO_Patent_Cooperation_Treaty_table.csv 2 KB
Commoda	08, 2009, 1:28 PM	4
OSGi/CIShell Ad	loption	
cyberinfrastructure shell		
cyberinfrastructure shell	OSGi and /or CIShall	
A number of other projects recently adopted		
A number of other projects recently adopted <i>Cytoscape (http://cytoscape.org)</i> Led by Trey	Ideker at the Universit	y of California, San Diego is
<ul> <li>A number of other projects recently adopted</li> <li><i>Cytoscape (<u>http://cytoscape.org</u>)</i> Led by Trey an open source bioinformatics software p networks and integrating these interaction</li> </ul>	Ideker at the Universit platform for visualizing	y of California, San Diego is molecular interaction
<ul> <li>A number of other projects recently adopted</li> <li><i>Cytoscape (<u>http://cytoscape.org</u>)</i> Led by Trey an open source bioinformatics software pretworks and integrating these interaction (Shannon et al., 2002).</li> </ul>	Ideker at the Universit platform for visualizing ns with gene expression	y of California, San Diego is molecular interaction profiles and other state data
<ul> <li>A number of other projects recently adopted</li> <li><i>Cytoscape (<u>http://cytoscape.org</u>)</i> Led by Trey an open source bioinformatics software p networks and integrating these interaction (Shannon et al., 2002).</li> <li><i>MAEviz (<u>http://wiki.ncsa.uiuc.edu/display/</u>)</i></li> </ul>	Ideker at the Universit platform for visualizing ns with gene expression <u>MAE/Home</u> ) Managed	y of California, San Diego is molecular interaction profiles and other state data I by Jong Lee at NCSA is an
<ul> <li>A number of other projects recently adopted</li> <li><i>Cytoscape (<u>http://cytoscape.org</u>)</i> Led by Trey an open source bioinformatics software p networks and integrating these interaction (Shannon et al., 2002).</li> <li><i>MAEviz (<u>https://wiki.ncsa.uiuc.edu/display/</u>open-source, extensible software platform</i></li> </ul>	Ideker at the Universit platform for visualizing ns with gene expression ( <u>MAE/Home</u> ) Manageon n which supports seisn	y of California, San Diego is molecular interaction profiles and other state data I by Jong Lee at NCSA is an
<ul> <li>A number of other projects recently adopted</li> <li><i>Cytoscape (<u>http://cytoscape.org</u>)</i> Led by Trey an open source bioinformatics software p networks and integrating these interaction (Shannon et al., 2002).</li> <li><i>MAEviz (<u>https://wiki.ncsa.niuc.edu/display/</u>open-source, extensible software platform the Mid-America Earthquake (MAE) Cert</i></li> </ul>	Ideker at the Universit platform for visualizing ns with gene expression ( <u>MAE/Home</u> ) Manageo n which supports seism nter research.	y of California, San Diego is molecular interaction n profiles and other state data l by Jong Lee at NCSA is an nic risk assessment based on
<ul> <li>A number of other projects recently adopted</li> <li><i>Cytoscape (http://cytoscape.org)</i> Led by Trey an open source bioinformatics software p networks and integrating these interaction (Shannon et al., 2002).</li> <li><i>MAEviz (http://wiki.ncsa.uiuc.edu/display/</i> open-source, extensible software platform the Mid-America Earthquake (MAE) Cert <i>Taverna Workbench (http://taverna.org.uk)</i> Ed by Carol Gob!</li> </ul>	Ideker at the Universit platform for visualizing ns with gene expression ( <u>MAE/Home</u> ) Managed n which supports seisn nter research. Developed by the myGa le at the University of I	y of California, San Diego is molecular interaction profiles and other state data I by Jong Lee at NCSA is an nic risk assessment based on id team Manchester, U.K. is a free
<ul> <li>A number of other projects recently adopted</li> <li><i>Cytoscape (<u>http://cytoscape.org</u>)</i> Led by Trey an open source bioinformatics software p networks and integrating these interaction (Shannon et al., 2002).</li> <li><i>MAEviz (<u>https://wiki.ncsa.uiuc.edu/display/</u>open-source, extensible software platform the Mid-America Earthquake (MAE) Cert</i></li> <li><i>Taverna Workbench (<u>http://taverna.org.uk</u>) E (<u>http://mygrid.org.uk</u>) led by Carol Gobi software tool for designing and executing</i></li> </ul>	Ideker at the Universit platform for visualizing ns with gene expression ( <u>MAE/Home</u> ) Manageo n which supports seism nter research. Developed by the myGr le at the University of I g workflows (Hull et al.	y of California, San Diego is molecular interaction profiles and other state data I by Jong Lee at NCSA is an nic risk assessment based on id team Manchester, U.K. is a free , 2006). Taverna allows users
<ul> <li>A number of other projects recently adopted</li> <li><i>Cytoscape (http://cytoscape.org)</i> Led by Trey an open source bioinformatics software pretworks and integrating these interaction (Shannon et al., 2002).</li> <li><i>MAEviz (https://wiki.ncsa.uiuc.edu/display/</i> open-source, extensible software platform the Mid-America Earthquake (MAE) Cert</li> <li><i>Taverna Workbench (http://taverna.org.uk)</i> E (http://mygrid.org.uk) led by Carol Gobb software tool for designing and executing to integrate many different software tools</li> </ul>	Ideker at the Universit platform for visualizing ns with gene expression ( <u>MAE/Home</u> ) Managed n which supports seism nter research. Developed by the myGr le at the University of I g workflows (Hull et al. s, including over 30,000	y of California, San Diego is molecular interaction profiles and other state data I by Jong Lee at NCSA is an nic risk assessment based on id team Manchester, U.K. is a free , 2006). Taverna allows users ) web services.
<ul> <li>A number of other projects recently adopted</li> <li><i>Cytoscape (<u>http://cytoscape.org</u>)</i> Led by Trey an open source bioinformatics software pretworks and integrating these interaction (Shannon et al., 2002).</li> <li><i>MAEviz (<u>https://wiki.ncsa.uiuc.edu/display/</u>open-source, extensible software platform the Mid-America Earthquake (MAE) Cert Taverna Workbench (<u>http://taverna.org.uk</u>) D (<u>http://mygrid.org.uk</u>) led by Carol Gobi software tool for designing and executing to integrate many different software tools</i></li> <li><i>TEXTrend (<u>http://textrend.org</u>)</i> Led by Geo</li> </ul>	Ideker at the Universit platform for visualizing ns with gene expression ( <u>MAE/Home</u> ) Managed n which supports seisn nter research. Developed by the myGr le at the University of I g workflows (Hull et al. s, including over 30,000 orge Kampis at Eötvös	y of California, San Diego is molecular interaction profiles and other state data I by Jong Lee at NCSA is an nic risk assessment based on id team Manchester, U.K. is a free , 2006). Taverna allows users ) web services. Loránd University, Budapest,
<ul> <li>A number of other projects recently adopted</li> <li><i>Cytoscape (http://cytoscape.org)</i> Led by Trey an open source bioinformatics software pretworks and integrating these interaction (Shannon et al., 2002).</li> <li><i>MAEviz (https://wiki.ncsa.uiuc.edu/display/</i> open-source, extensible software platform the Mid-America Earthquake (MAE) Cert</li> <li><i>Taverna Workbench (http://taverna.org.uk)</i> E (http://mygrid.org.uk) led by Carol Gobb software tool for designing and executing to integrate many different software tools</li> </ul>	Ideker at the Universit platform for visualizing ns with gene expression ( <u>MAE/Home</u> ) Managed n which supports seisn nter research. Developed by the myGri le at the University of I g workflows (Hull et al. s, including over 30,000 orge Kampis at Eötvös essing (NLP), classificat	y of California, San Diego is molecular interaction profiles and other state data I by Jong Lee at NCSA is an nic risk assessment based on id team Manchester, U.K. is a free , 2006). Taverna allows users ) web services. Loránd University, Budapest, ion/mining, and graph
<ul> <li>A number of other projects recently adopted</li> <li><i>Cytoscape (http://cytoscape.org)</i> Led by Trey an open source bioinformatics software p networks and integrating these interaction (Shannon et al., 2002).</li> <li><i>MAEviz (https://wiki.nesa.uiuc.edu/display/</i> open-source, extensible software platform the Mid-America Earthquake (MAE) Cert</li> <li><i>Taverna Workbench (http://taverna.org.uk)</i> D (http://mygrid.org.uk) led by Carol Gobi software tool for designing and executing to integrate many different software tools</li> <li><i>TEXTrend (http://textrend.org)</i> Led by Geo Hungary supports natural language proces</li> </ul>	Ideker at the Universit platform for visualizing ns with gene expression ( <u>MAE/Home</u> ) Managed n which supports seisn nter research. Developed by the myGri le at the University of I g workflows (Hull et al. s, including over 30,000 orge Kampis at Eötvös essing (NLP), classificat	y of California, San Diego is molecular interaction profiles and other state data I by Jong Lee at NCSA is an nic risk assessment based on id team Manchester, U.K. is a free , 2006). Taverna allows users ) web services. Loránd University, Budapest, ion/mining, and graph
<ul> <li>A number of other projects recently adopted</li> <li><i>Cytoscape (http://cytoscape.org)</i> Led by Trey an open source bioinformatics software pretworks and integrating these interaction (Shannon et al., 2002).</li> <li><i>MAEviz (https://wiki.ncsa.ninc.edu/display/</i> open-source, extensible software platform the Mid-America Earthquake (MAE) Cert</li> <li><i>Taverna Workbench (http://taverna.org.uk)</i> E (http://mygrid.org.uk) led by Carol Gobb software tool for designing and executing to integrate many different software tools</li> <li><i>TEXTrend (http://textrend.org)</i> Led by Geo Hungary supports natural language proce algorithms for the analysis of business an temporal component.</li> <li><i>DynaNets (http://nmm.dynanets.org)</i> Coordin</li> </ul>	Ideker at the Universit platform for visualizing ins with gene expression ( <u>MAE/Home</u> ) Manageo n which supports seism inter research. Developed by the myGri le at the University of I g workflows (Hull et al. s, including over 30,000 orge Kampis at Eötvös essing (NLP), classificat id governmental text co nated by Peter M.A. Ske	y of California, San Diego is molecular interaction profiles and other state data I by Jong Lee at NCSA is an nic risk assessment based on id team Manchester, U.K. is a free , 2006). Taverna allows users ) web services. Loránd University, Budapest, ion/mining, and graph orpuses with an inherently
<ul> <li>A number of other projects recently adopted</li> <li><i>Cytoscape (http://cytoscape.org)</i> Led by Trey an open source bioinformatics software pretworks and integrating these interaction (Shannon et al., 2002).</li> <li><i>MAEviz (https://wiki.nesa.ninc.edu/display/</i>open-source, extensible software platform the Mid-America Earthquake (MAE) Cert</li> <li><i>Taverna Workbench (http://taverna.org.uk)</i> D (http://mygrid.org.uk) led by Carol Gobis software tool for designing and executing to integrate many different software tools</li> <li><i>TEXTrend (http://textrend.org)</i> Led by Gee Hungary supports natural language proce algorithms for the analysis of business an temporal component.</li> <li><i>DynaNets (http://nnn.dynanets.org)</i> Coordin Amsterdam, The Netherlands develops a</li> </ul>	Ideker at the Universit platform for visualizing ns with gene expression ( <u>MAE/Home</u> ) Managed n which supports seism nter research. Developed by the myGr le at the University of I g workflows (Hull et al. s, including over 30,000 orge Kampis at Eötvös essing (NLP), classificat id governmental text co nated by Peter M.A. Slo lgorithms to study evo	y of California, San Diego is molecular interaction profiles and other state data I by Jong Lee at NCSA is an nic risk assessment based on id team Manchester, U.K. is a free , 2006). Taverna allows users ) web services. Loránd University, Budapest, ion/mining, and graph prpuses with an inherently bot at the University of lving networks.
<ul> <li>A number of other projects recently adopted</li> <li><i>Cytoscape (http://cytoscape.org)</i> Led by Trey an open source bioinformatics software pretworks and integrating these interaction (Shannon et al., 2002).</li> <li><i>MAEviz (https://wiki.ncsa.uiuc.edu/display/</i>open-source, extensible software platform the Mid-America Earthquake (MAE) Cert</li> <li><i>Taverna Workbench (http://taverna.org.uk)</i> D (http://mygrid.org.uk) led by Carol Gobi software tool for designing and executing to integrate many different software tools</li> <li><i>TEXTrend (http://textrend.org)</i> Led by Geot Hungary supports natural language proce algorithms for the analysis of business an temporal component.</li> <li><i>DynaNets (http://nmm.dynanets.org)</i> Coordin Amsterdam, The Netherlands develops a <i>SISOB (http://sisob.lcc.uma.es)</i> An Observal</li> </ul>	Ideker at the Universit platform for visualizing ns with gene expression ( <u>MAE/Home</u> ) Managed n which supports seism neter research. Developed by the myGri le at the University of I g workflows (Hull et al. s, including over 30,000 orge Kampis at Eötvös essing (NLP), classificated governmental text con nated by Peter M.A. Ske lgorithms to study evo ttory for Science in Soc	y of California, San Diego is molecular interaction profiles and other state data I by Jong Lee at NCSA is an nic risk assessment based on id team Manchester, U.K. is a free , 2006). Taverna allows users ) web services. Loránd University, Budapest, ion/mining, and graph prpuses with an inherently pot at the University of lving networks. iety Based in Social Models.
<ul> <li>A number of other projects recently adopted</li> <li><i>Cytoscape (http://cytoscape.org)</i> Led by Trey an open source bioinformatics software p networks and integrating these interaction (Shannon et al., 2002).</li> <li><i>MAEviz (http://wiki.nesa.ninc.edu/display/</i> open-source, extensible software platform the Mid-America Earthquake (MAE) Cert</li> <li><i>Taverna Workbench (http://taverna.org.uk)</i> D (http://mygrid.org.uk) led by Carol Gobi software tool for designing and executing to integrate many different software tools</li> <li><i>TEXTrend (http://textrend.org)</i> Led by Gee Hungary supports natural language proce algorithms for the analysis of business an temporal component.</li> <li><i>DynaNets (http://wnm.dynanets.org)</i> Coordin Amsterdam, The Netherlands develops a</li> </ul>	Ideker at the Universit platform for visualizing ns with gene expression ( <u>MAE/Home</u> ) Managed n which supports seism neter research. Developed by the myGri le at the University of I g workflows (Hull et al. s, including over 30,000 orge Kampis at Eötvös essing (NLP), classificat id governmental text co nated by Peter M.A. Ske lgorithms to study evo ttory for Science in Soc frameworks improves	y of California, San Diego is molecular interaction profiles and other state data I by Jong Lee at NCSA is an nic risk assessment based on did team Manchester, U.K. is a free , 2006). Taverna allows users web services. Loránd University, Budapest, ion/mining, and graph orpuses with an inherently bot at the University of lving networks. iety Based in Social Models. and the number and



Herr II, Bruce W., Huang, Weixia (Bonnie), Penumarthy, Shashikant & Börner, Katy. (2007). Designing Highly Flexible and Usable Cyberinfrastructures for Convergence. In Bainbridge, William S. & Roco, Mihail C. (Eds.), Progress in Convergence - Technologies for Human Wellbeing (Vol. 1093, pp. 161-179), Annals of the New York Academy of Sciences, Boston, MA.

Console Consol	
The Epic Tool File Compartmental Modeling Networks Simulation File Compartmental Modeling Networks Simulation Create a compartmental model Create a compartmental model Edit compartmental model ing, a Chintan Tank, Joseph Biberstine, Chintan Tank, Joseph Biberstine, Chintan Tank, Joseph Biberstine, Chintan Tank, Joseph Biberstine, Chintan Tank, Joseph Biberstine, Simulation Visualization R Help Single-Population Exact Network Scheduler Remove From List Remove completed automatically Remove all con Visualization R Help	
Create an R Instance	
I Algorithm Name Date Time % Complete R Help	



TEXTrend adds R bridge, WEKA, Wordij, CFinder, and more. See the latest versions of TEXTrend Toolkit modules at

http://textrend.org/index.php?option=com\_content&view=article&id=47&Itemid=53

45

# NIH Proposal: Multi-Scale Mining and Visualization of Human Development

Katy Börner and Chin Hua Kong, SLIS; Linda Smith, Chen Yu, John Bates, Psychology and Brain Sciences, Indiana University

Integration	1.5	1.5.5.5	
Time Series Data	Time Series	Using Programming	Using Programming
Video taping	Data coding	Languages / Scripting	Languages / Scripting
Voice recording	<ul> <li>Video coding</li> <li>Exploring behavior</li> </ul>	These American	
Eye tracking	Exploring benavior	Time Analysis <ul> <li>Order</li> </ul>	Heat Map
Motion tracking     Brain signals	<ul> <li>Generating events of interest</li> </ul>	Duration	
Drain signals	Detecting overlaps	High / low frequency	
Output	Extracting streams	Direct object relation	
Time series with	Labeling	<ul> <li>Intensity</li> </ul>	
numerical values	Merging	Window with different time	
Time series with	Cleaning	scales	Network Graph
categorical values	Reverse ranking		
<ul> <li>Temporal events</li> </ul>	<ul> <li>Synchronize time series</li> </ul>	Word Analysis	a the second second
	from different levels and	<ul> <li>Word association</li> </ul>	
Non-Time Series Data	with different sampling	<ul> <li>Vocabulary (noun / verb)</li> </ul>	
Corpora	rates	<ul> <li>Word structure</li> </ul>	
Survey	<ul> <li>Integrate heterogeneous</li> </ul>	<ul> <li>Word co-occurrence</li> </ul>	Annual Contraction
<ul> <li>Manually code behavior</li> </ul>	datasets		
<ul> <li>Online data collection</li> </ul>		Factor Analysis	Temporal Line Graph
<ul> <li>DNA sampling</li> </ul>	Tools		
2.0.305	OpenShapa	Modeling Analysis	
Output	• Elan		11 Augustus
Raw text	MapShapa	Tools	E Lille Bolayour of
SPSS     CSV	NetStation     Matlab	Matlab     R	1.1.4 4
• CSV	SPSS	• R • MPlus	
	• Excel	WordNet	Bar Graph
	• R	HLM	
		Twist	
	Output	- I Wat	
	Spread sheet	Output	1. m
	Text	CSV	
	• CSV	TSV	بالماج الماج الماج الصواحية ا

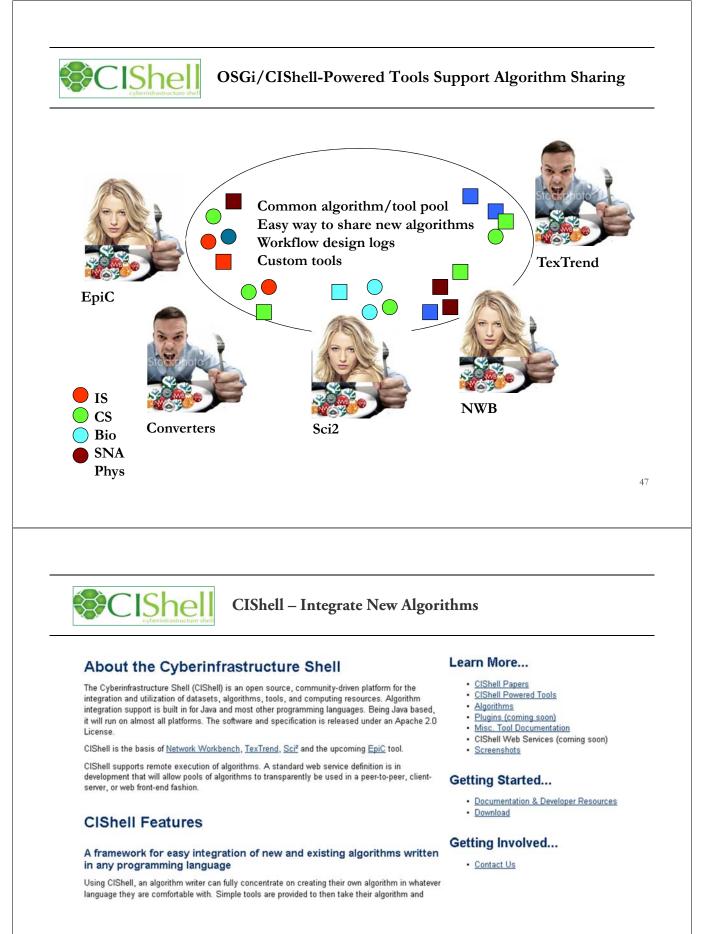
1 to 6 Months

3 Months to Years

1 to 6 Months

1 to 6 Months

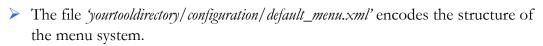
**Research Timeline** 



CIShell Developer Guide is at http://cishell.wiki.cns.iu.edu

Additional Sci2 Plugins are at http://sci2.wiki.cns.iu.edu/3.2+Additional+Plugins

48



CIShell – Customize Menu

CIShell

In NWB Tool, the Modeling menu (left) is encoded by the following piece of xml code:

The real water       The real water         Windowski,		Visualization Scientometrics
Nume:         Num:         Nume:         Nume:	Random Graph	
Winnersender	ne ivetwork workpe Watts-Strogatz	Small World es
The strategy of	rvestigators are Dr. H Vasserman, and Dr. E Barabási-Albert	t Scale-Free Schi
<pre>thus, the the the the the the the the the the</pre>		
Warden with the first with the set of the	ank, Joseph Bibersti Chord	uce
Werk stands wer	erkhorn,Heng Zhan Hypergrid	peni
State state Market State St	PRU	
With Weak add Million Comparison of the second state of		p/q
The second seco	lease cite as follows Discrete Netwo	<pre><top_menu name="Modeling"></top_menu></pre>
menu pide "edu. iu. meb. model ing. bar basia labert"/>     "emptu pide "edu. iu. iv. model ing. pp. can. can. basia labert"/>     "emptu pide "edu. iu. iv. model ing. pp. can. can. basia labert"/>     "emptu pide "edu. iu. iv. model ing. pp. can. can. basia labert"/>     "emptu pide "edu. iu. iv. model ing. pp. can. can. basia labert"/>     "emptu pide "edu. iu. iv. model ing. pp. can. can. basia labert"/>     "emptu pide "edu. iu. iv. model ing. pp. can. can. basia labert"/>     "emptu pide "edu. iu. iv. model ing. pp. can. can. basia labert"/>     "emptu pide "edu. iu. iv. model ing. pp. can. can. basia labert"/>     "emptu pide "edu. iu. iv. model ing. discretenetwork dynamics. outoAlgorithm"/>     "emptu pide "edu. iu. iu. meb. model ing. discretenetwork dynamics. outoAlgorithm"/>     "emptu pide "edu. iu. iu. meb. model ing. discretenetwork dynamics. outoAlgorithm"/>     "emptu pide "edu. iu. iu. meb. model ing. weighted. evolvingnetwork "/>     "emptu pide "edu. iu. iu. meb. model ing. discretenetwork dynamics. outoAlgorithm"/>     "emptu pide "edu. iu. iu. meb. model ing. discretenetwork dynamics. outoAlgorithm"/>     "emptu pide "edu. iu. iu. meb. model ing. discretenetwork dynamics. outoAlgorithm"/>     "emptu pide "edu. iu. iu. meb. model ing. discretenetwork dynamics. outoAlgorithm"/>     "emptu pide "edu. iu. iu. meb. model ing. discretenetwork dynamics. outoAlgorithm"/>     "emptu pide "edu. iu. iu. meb. model ing. discretenetwork dynamics. outoAlgorithm"/>     "emptu pide "edu. iu. iu. meb. model ing. discretenetwork dynamics. outoAlgorithm"/>     "emptu pide "edu. iu. iu. meb. model ing. discretenetwork dynamics. outoAlgorithm"/>     "emptu pide "edu. iu. iu. meb. model ing. discretenetwork dynamics. outoAlgorithm"/>     "emptu pide "edu. iu. iu. meb. model ing. discretenetwork dynamics. outoAlgorithm"/>     "emptu pide "edu. iu. iu. meb. model ing. discretenetwork dynamics. outoAlgorithm"/>     "emptu pide "edu. iu. iu. meb. model ing. discretenetwork dynamics. outoAlgorithm"/>     "emp	IWB Team. (2006). N	<pre></pre>
wenu płd-*edu. tu, tv. modeł ting. p2p. can. CanAlgorithm'/> wenu płd-*edu. tu, tv. modeł ting. p2p. canc. CanAlgorithm'/> wenu płd-*edu. tu, tv. modeł ting. p2p. cupr. Prudalgorithm'/> wenu płd-*edu. tu, tv. modeł ting. p2p. rup. Prudalgorithm'/> wenu płd-*edu. tu, tv. modeł ting. tarl. tarl Algorithm'/> wenu płd-*edu. tu, nwe. modeł ting. discretenetworkdynamics. DNDAlgorithm'/> wenu płd-*edu. tu, nwe. modeł ting. weighted. evolvingnetwork'/> weight deute wolk to modeł ting. Weighted. evolvingnetwork'/> weig	the strange crowing record	<pre><menu pid="edu.iu.nwb.modeling.barabasialbert"></menu></pre>
Seeded to the the set of the s		<menu pid="edu.iu.iv.modeling.p2p.can.CanAlgorithm"></menu>
The second seco		<menu pid="edu.iu.iv.modeling.p2p.chord.ChordAlgorithm"></menu>
meru pide "bel"/>, "meru pide" bel"/>, "meru pide", "meru pide" bel"/>, "meru pide", "me		<pre><menu pid="edu.id.iv.modeling.p2p.hypergrid.Hypergrid"></menu> <menu pid="edu.iu.iv.modeling.p2p.pru_PruAlgorithm"></menu></pre>
menu type="break"/s. menu pid="break"/s. menu pid="break"/s. menu pid="edu.iu.mob.modeling.discretenetworkdynamics.oNDAlgorithm" menu pid="break"/s. menu pid="brea		<pre><menu type="break"></menu></pre>
America production recerds)         Interded Users		<pre><menu pid="edu.iu.iv.modeling.tarl.TarlAlgorithm"></menu></pre>
Smithing price addu, 10, twos, model i trig, werighted, evolvi ringhetwork /s         Image: Smithing price addu, 10, twos, model i trig, werighted, evolvi ringhetwork /s         Image: Smithing price addu, 10, twos, model i trig, werighted, evolvi ringhetwork /s         Image: Smithing price addu, 10, twos, model i trig, werighted, evolvi ringhetwork /s         Image: Smithing price addu, 10, twos, model i trig, werighted, evolvi ringhetwork /s         Image: Smithing price addu, 10, twos, model i trig, werighted, evolvi ringhetwork /s         Image: Smithing price addu, 10, twos, model i trig, werighted, evolvi ringhetwork /s         Image: Smithing price addu, 10, twos, model i trig, werighted, evolvi ringhetwork /s         Image: Smithing price addu, 10, twos, model i trig, werighted, evolvi ringhetwork /s         Image: Smithing price addu, 10, twos, model i trig, werighted, evolvi ringhetwork /s         Image: Smithing price addu, 10, twos, model i trig, werighted, evolvi ringhetwork /s         Image: Smithing price addu, 10, twos, model i trig, werighted, evolvi ringhetwork /s         Image: Smithing price addu, 10, twos, model i trig, werighted, evolvi ringhetwork /s         Image: Smithing price addu, 10, twos, model i trig, werighted, evolvi ringhetwork /s         Image: Smithing price addu, 10, twos, model i trig, werighted, evolvi ringhetwork /s         Image: Smithing price addu, 10, twos, model i trig, werighted, evolvi ringhetwork /s         Image: Smithing price addu, 10, twos, model i trig, werighted, evolvi ritringhetwork /s		<pre><menu type="break"></menu> <menu <="" pid="edu.ju.nwb.modeling.discretenetworkdvnamics.DNDAlgorithm" pre=""></menu></pre>
America production recerds)         Interded Users		<menu type="break"></menu>
Weed Help? Ask an Expert!         Need Help? Ask an Expert!         Noted Help? Ask an Expert!         Need Help? Ask an Expert         Need to solve the Sol to the		<pre><menu pia="edu.iu.nwb.modeling.weighted.evolvinghetwork"></menu></pre>
Image: Article of the transmitted of th		cop_literals</th
Internet in the first of t		
Image: A construction of the start of t		
Internet of the start of t		
A Tool for Science of Science Research & Practice         Home       Download       Documentation       Ask An Expert       Testimonials       Developers         Project Title       Project Title       Project (When) @       Pick any name to help us to refer to this project/question in the future.         Types of Analyses       Temporal (When) @       Pick any name to help us to refer to this project/question in the future.       View sample questions         Modeling (Why) @       Pick any name to help us to refer to this project/question in the future.       View sample questions         Modeling (Why) @       Pick any name to help us to refer to this project/question in the future.       View sample questions         Modeling (Why) @       Pick any name to help us to refer to this project/question in the future.       View sample questions         Modeling (Why) @       Pick any name to help us to refer to this model audience?       Who is the intended audience?         Mois interested in the result?       Mois interested in the result?       Mois interested in the result?	hitoti fer sister of see sester b ar	Need Help? Ask an Expert!
Meme       Download       Documentation       Ask An Expert       Testimonials       Developers         Ask An Expert       (If you need to report a bug for the Sc <sup>2</sup> tool instead, click here).       Project Title       Project Title       Project Title       Project Title       Project Title       Pick any name to help us to refer to this project/question in the future.         Types of Analyses       Temporal (When) @       Pick any name to help us to refer to this project/question in the future.       View sample questions         Modeling (Why) @       Pick any name to help us to refer to this project/question in the future.       View sample questions         Modeling (Why) @       Pick any name to help us to refer to this project/question in the future.       View sample questions         Modeling (Why) @       Pick any name to help us to refer to this project/question in the future.       View sample questions         Modeling (Why) @       Pick any name to help us to refer to this project/question in the future.       Will open in new tab.         Mesol.Local (101-10.000 records) @       Pick any name to help us to refer to this interded audience?       Who is interested in the result?         Intended Users       Who is interested in the result?       Who is interested in the result?	tiol for distance of date research or pr	
Ask An Expert         (If you need to report a bug for the Sci <sup>2</sup> tool instead, click here)         Project Title         Project Title         Types of Analyses         Temporal (When) @         Geospatial (Where) @         Topical (What) @         Networks (With Whom?) @         Levels of Analyses         MicroIndividual (1-100 records) @         Meso/Local (101-10,000 records) @         Intended Users         Insight Needed	tiol for disc of set resurch for	
Ask An Expert         (If you need to report a bug for the Sci <sup>2</sup> tool instead, click here.)         Project Title         Project Title         Description         Types of Analyses         Topical (When) @         Displat (What) @         Displat Needed	Teol for desired and enter the enter	Sci <sup>2</sup> Tool
(If you need to report a bug for the Sci <sup>2</sup> tool instead, click here.)         Project Title         Types of Analyses         Geospatial (Where) @         Topical (What) @         Networks (With Whom?) @         Levels of Analyses         Micro/Global (> 10,000 records) @         Intended Users         Insight Needed	Teol for respect of a march of a respectively.	Sci <sup>2</sup> Tool
(If you need to report a bug for the Sci <sup>2</sup> tool instead, click here.)         Project Title         Types of Analyses         Topical (When) @         Geospatial (When) @         Topical (What) @         Networks (With Whom?) @         Levels of Analyses         MicroIndividual (1-100 records) @         Macro/Global (> 10,000 records) @         Intended Users         Insight Needed		Sci <sup>2</sup> Tool A Tool for Science of Science Research & Practice
Project Title       Pick any name to help us to refer to this project/guestion in the future.         Types of Analyses       Temporal (When) ?         Geospatial (Where) ?       View sample questions HERE         Modeling (Why) ?       (Will open in new tab.)         Levels of Analyses       Micro/Individual (1-100 records) ?         Meso/Local (101-10,000 records) ?       Who is the intended audience?         Intended Users       Who is the interested in the result?         Insight Needed       What would you/user like to	restrict 6 pr	Sci <sup>2</sup> Tool A Tool for Science of Science Research & Practice
Project Title       Pick any name to help us to refer to this project/question in the future.         Types of Analyses       Temporal (When) ?         Geospatial (Where) ?       View sample questions help us to refer to this project/question in the future.         Topical (What) ?       Will open in new tab.)         Modeling (Why) ?       (Will open in new tab.)         Levels of Analyses       Micro/Individual (1-100 records) ?         Macro/Global (> 10,000 records) ?       Who is the intended audience?         Who is the intended audience?       Who is interested in the result?         Insight Needed       What would you/user like to	restrict 6 pr	Sci <sup>2</sup> Tool A Tool for Science of Science Research & Practice
Types of Analyses       Temporal (When) @       View sample questions         Geospatial (Where) @       HERE         Topical (What) @       (Will open in new tab.)         Modeling (Why) @       (Will open in new tab.)         Levels of Analyses       Micro/Individual (1-100 records) @         Macro/Global (> 10,000 records) @       Who is the intended audience?         Intended Users       Who is the intended audience?         Insight Needed       What would you/user like to	Home Ask An Expert	Artes and a province of a prov
Geospatial (Where) @       With watchest of Analyses         Modeling (Why) @       (Will open in new tab.)         Networks (With Whom?) @       (Will open in new tab.)         Levels of Analyses       Micro/Individual (1-100 records) @         MesofLocal (101-10,000 records) @       Macro/Global (> 10,000 records) @         Intended Users       Who is the intended audience?         Insight Needed       What would you/user like to	Restrict 6 pr	Artice A tool for Science of Science Research & Practice Download Documentation Ask An Expert Testimonials Developers bug for the Sci <sup>2</sup> tool instead, click here.)
Geospatial (Where) @       HERE         Topical (What) @       (Will open in new tab.)         Modeling (Why) @       (Will open in new tab.)         Networks (With Whom?) @       (Will open in new tab.)         Levels of Analyses       Micro/Individual (1-100 records) @         Meso/Local (101-10,000 records) @       Macro/Global (> 10,000 records) @         Intended Users       Who is the intended audience?         Insight Needed       What would you/user like to	Research de pre-	Artice Artice
Image: Constraint of the interded audience?         Image: Constraint of the interded audience? <t< td=""><td>Home Ask An Expert (If you need to report a b Project Title</td><td>Artice of a constraint of the constraint of the</td></t<>	Home Ask An Expert (If you need to report a b Project Title	Artice of a constraint of the
Networks (With Whom?)       Levels of Analyses      Micro/Individual (1-100 records)       Meso/Local (101-10,000 records)       Macro/Global (> 10,000 records)       Macro/Global (> 10,000 records)       Who is the intended audience?      Who is interested in the result?      Insight Needed      What would you/user like to	Home Ask An Expert (If you need to report a b Project Title	Artice of a constraint of period of a constraint of the constraint of
	Home Ask An Expert (If you need to report a b Project Title	Artice and a provide a pro
Intended Users Insight Needed Insight Needed Who is the intended audience? Who is interested in the result?	Home Ask An Expert (If you need to report a b Project Title	Artice and the process of process
Intended Users Insight Needed Insight Needed What would you/user like to	Home Ask An Expert (If you need to report a b Project Title	Artice of the or
Intended Users Insight Needed Macro/Global (> 10,000 records)  Who is the intended audience? Who is interested in the result? What would you/user like to	Home Ask An Expert (If you need to report a b Project Title Types of Analyses	Artice and the rest of
Intended Users Who is the intended audience? Who is interested in the result? Insight Needed What would you/user like to	Home Ask An Expert (If you need to report a b Project Title Types of Analyses	A construction of provide a construction of the series of the serie
Who is interested in the result?	Home Ask An Expert (If you need to report a b Project Title Types of Analyses	A vertice of Provide Of Prov
Insight Needed What would you/user like to	Restrict Game Home Ask An Expert (If you need to report a b Project Title Types of Analyses Levels of Analyses	A star a f a da a da a f a da a da a f a da a d
Insight Needed What would you/user like to	Home Ask An Expert (If you need to report a b Project Title Types of Analyses Levels of Analyses	Arte a de la
	Home Ask An Expert (If you need to report a b Project Title Types of Analyses Levels of Analyses	Article <b>A contend of a cont</b>
	Restrict Game Home Ask An Expert (If you need to report a b Project Title Types of Analyses Levels of Analyses	Article      A contracting and
	Reduct Gara	A construction of the second sec
understandy	Reduct Gara	A construction of the second sec

## References

Börner, Katy, Chen, Chaomei, and Boyack, Kevin. (2003). Visualizing Knowledge Domains. In Blaise Cronin (Ed.), *ARIST*, Medford, NJ: Information Today, Volume 37, Chapter 5, pp. 179-255. http://ivl.slis.indiana.edu/km/pub/2003-borner-arist.pdf

Shiffrin, Richard M. and Börner, Katy (Eds.) (2004). **Mapping Knowledge Domains**. Proceedings of the National Academy of Sciences of the United States of America, 101(Suppl\_1). http://www.pnas.org/content/vol101/suppl\_1/

Börner, Katy, Sanyal, Soma and Vespignani, Alessandro (2007). **Network Science.** In Blaise Cronin (Ed.), *ARIST*, Information Today, Inc., Volume 41, Chapter 12, pp. 537-607.

http://ivl.slis.indiana.edu/km/pub/2007-borner-arist.pdf

Börner, Katy (2010) Atlas of Science. MIT Press. http://scimaps.org/atlas

Scharnhorst, Andrea, Börner, Katy, van den Besselaar, Peter (2012) **Models of Science Dynamics**. Springer Verlag.




Andrea Schamhorst Katy Borner Peter van den Besselaar *Editors* Models of Science Dynamics Encounters Between Complexity Theory and Information Sciences



2 Spri

51



All papers, maps, tools, talks, press are linked from http://cns.iu.edu

CNS Facebook: <u>http://www.facebook.com/cnscenter</u> Mapping Science Exhibit Facebook: <u>http://www.facebook.com/mappingscience</u>